Napa RCD's Fish Monitoring Efforts

By Martin Perales, Ph.D. Environmental Scientist




Steelhead trout Oncorhynchus mykiss



- <u>Threatened</u> under Federal Endangered Species Act
- Anadromous
 - Life spent in freshwater and ocean








Overview of Napa RCD's Current Fish Monitoring

- Adult Spawner Surveys
 - Primarily adult Chinook salmon
- Rotary Screw Trap
 - Smolt outmigration
- PIT Tagging
 - Steelhead smolts














Opportunistic snorkel surveys

Overview of Napa RCD's Current Fish Monitoring

- Adult Spawner Surveys
 Primarily adult Chinook salmon
- Rotary Screw Trap
 - Smolt outmigration
- PIT Tagging
 - Steelhead smolts



Opportunistic snorkel surveys

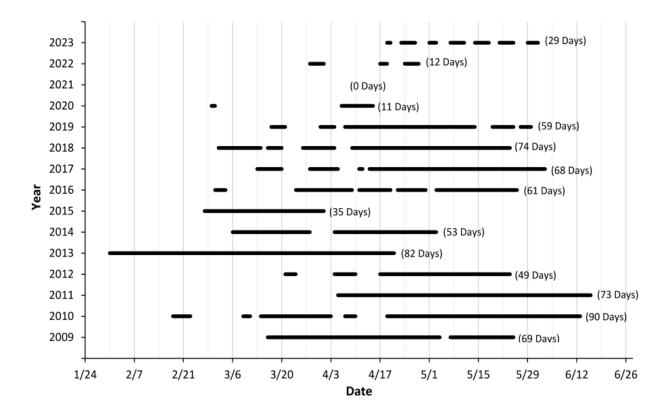
Overview of Napa RCD's Current Fish Monitoring

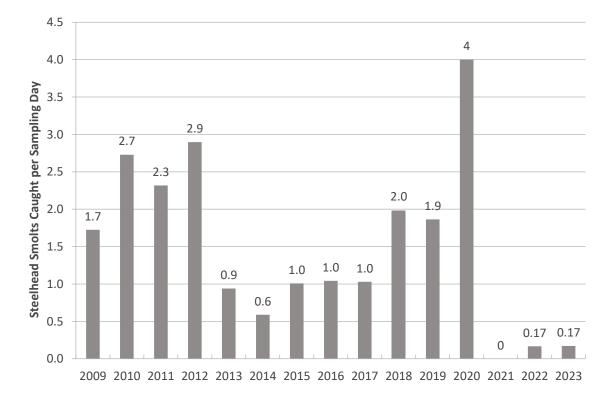
- Adult Spawner Surveys
 - Primarily adult Chinook salmon
- Rotary Screw Trap
 - Smolt outmigration
- PIT Tagging
 - Steelhead smolts
- Opportunistic snorkel surveys

Insights!

- Fish community is mostly native fish
- Always some level of steelhead production, may be important for other anadromous fishes
- Program offered first confirmation that our steelhead are a self-sustaining population

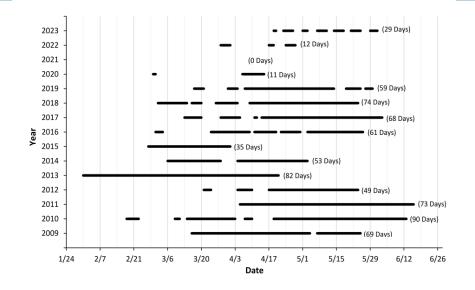
'How are the fish doing?'

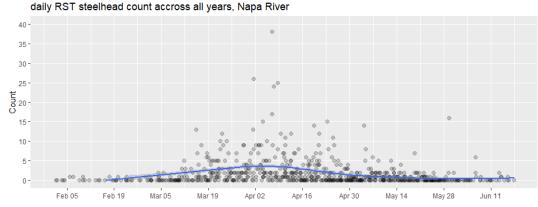


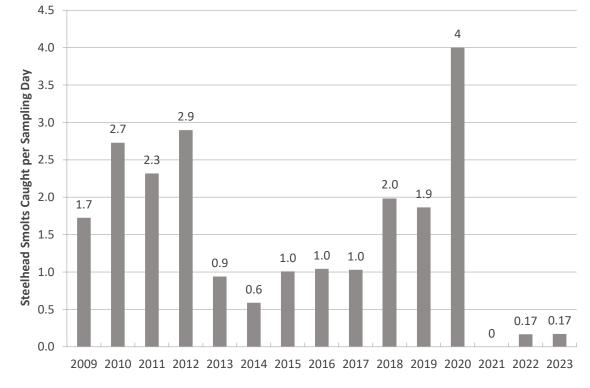


Year

'How are the fish doing?'







Year

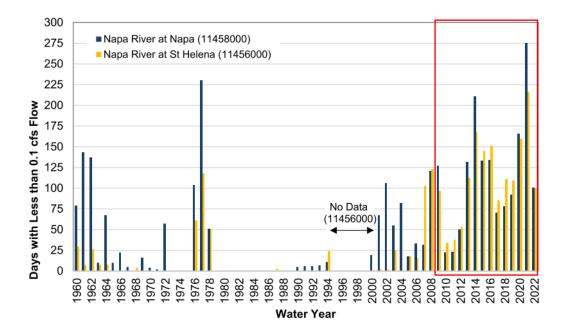
Signal

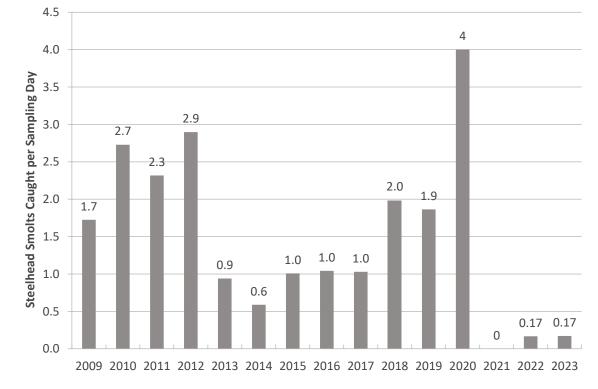
Noise

'How are the fish doing?'



Napa County Groundwater Sustainability Agency ISW and GDEs Workplan: Napa Valley Subbasin





Year

Weak Signal?

Limitations of current fish monitoring program

V

• Limitations

- Adult Spawner Surveys
 - Primarily adult Chinook salmon
- Rotary Screw Trap
 - Smolt outmigration
- PIT Tagging
 - Steelhead smolts
- Opportunistic snorkel surveys

- Sensitive to hydrologic extremes
 - Flows can be too high or too low
 - This was the case for the last four sampling seasons
- Rotary Screw trap catch per unit effort may be too noisy?
 - Maybe change in distribution as a way of tracking fish health?
- Does not provide information about specific streams and locations in a watershed
 - How are fish doing in a specific stream?

Future direction for our Fish Monitoring program

Add backpack electrofishing!

- Surveys occur during summer baseflow
 - Less susceptible to hydrologic extremes
- Relatively low effort
 - Provides reach specific information
 - Can scale up to provide watershed wide information
- Pair with other reach specific data
 - Stream Watch, wet-dry mapping, fish barrier evaluations, etc.



In summary



- How are fish doing?
 - Its tough to say, but probably not well.
- Add new fish monitoring methods to address some program limitations
 - Backpack electrofishing
 - Low effort, thus scalable
 - Reach specific
 - Less affected by hydrologic extremes
 - Facilitate surveying reaches as questions arise

